TitleTime for Windows 9x

!!! TitleTime does not work with Windows NT !!!

Introduction

- The Tray Menu
- The Alarmsettings Window
- The Alarm Window

Install / Uninstall

Bugs / Limitations - Changes - Credits

License

Contact author: r.so@bigfoot.com

http://www.bigfoot.com/~r.so

Introduction

TitleTime adds the current date and/or time, including "Swatch Internet Time" (usefull or not), to the Caption of the currently active application window. The date- and time-format can be configured to use regional date and time formats.

It is also possible to set three alarms and to choose different weekdays at which the alarms have to occur. When the alarms occur, **TitleTime** opens an "Alarm window" with a user-definable picture and/or executes resp. opens programs, wave-files or documents.

TitleTime is accessible from the <u>System Tray</u> and includes general options to ShutDown, Reboot and LogOff Windows. It is recommended to add a Shortcut to the Startup Group.

The following windows will not display the date and/or time (disabled):

- all standard "Open"- and "Save As"-windows (and all other windows with Class Name #32770 like WinTop, RegClean, ...)
- MS Excel and MS Word "Open"- and "Save As"-windows
- MS Visual Basic 4 "sub"-windows
- MS DOS-windows
- Explorer windows in "Open"-view, because DoubleExplore: http://www.neuss.netsurf.de/~sonderma/doubleex.html
 would not work with the changing caption

New Versions / Updates

You can download new versions from:

http://www.neuss.netsurf.de/~sonderma/titime.html

Install / Uninstall

Install

- 1. Extract TiTime.zip to a folder of your choice, but <u>choose a folder with a short name</u> (not more than eight characters).
- 2. Right-click on TiTime.inf, choose "Install".
- 3. Delete the extracted files.

For updates: You can install this version above older 1.xx versions.

Additional files: TitleTime requires the following additional system files. If you don't find them in your system-directory (e.g. c:\windows\system), you can download the files:

- msvcrt40.dll - olepro32.dll - vb40032.dll - ven2232.olb - (zipped 615 KB) from:

http://www.neuss.netsurf.de/~sonderma/download/VBRun4_32.zip or http://www.crosswinds.net/~rso/download/VBRun4_32.zip

- comctl32.ocx (at least v5.01.4319) - (zipped 228 KB) from:

http://www.neuss.netsurf.de/~sonderma/download/comctl32.zip or http://www.crosswinds.net/~rso/download/comctl32.zip

After download, extract the missing files to your system-directory (e.g. c:\windows\system).

Uninstall

Use "Add/Remove Programs" in "Control Panel" (search for TitleTime).

Bugs / Limitations

Bugs

None at the moment I wrote this Help file.

Limitations

None at the moment I wrote this Help file.

Changes

- 1.20 "h:mm AMPM" and "h:mm:ss AMPM" time-formats added Command-line parameter /h for hiding the Tray Icon added (there are no plans for adding a menu option)
- 1.17 Last call for comdlg32.ocx removed
- 1.16 Requirement of comdlg32.ocx removed (using API now)
 Other code improvements
- 1.15 Picture setting for "Alarm Window" moved to "Alarmsettings Window"
- 1.14 Support for file execution with parameters added
- 1.12 Help support added
- 1.11 Fixed: TitleTime didn't display "Swatch Internet Time" with "Centibeats", when the decimal point set in Regional Settings was a dot instead of a comma
- 1.10 "Swatch Internet Time" added
- 1.04 File execution for alarms added
- 1.03 Windows Exit commands added

Tray Icon Double-Click for executing NewFolder32:

 $\underline{http://www.neuss.netsurf.de/\sim} sonderma/folder32.html$

added

1.02 Selecting weekdays for alarms added

Alarm time checking changed from 1.0 to 0.5 seconds (this seems to be necessary for some strange machines)

- Alarm window will be the foreground window any 5 seconds now
- 1.01 Alarms added
- 1.00 First release

Credits

Special thanks to:

Jérôme Boileau - for his help and ideas

License

TitleTime ("THE SOFTWARE")

Copyright © 1999 by _RsoFT_ (Roger Sondermann) ("THE AUTHOR")

All Rights Reserved

LICENSE AGREEMENT

IMPORTANT - READ CAREFULLY: This license agreement is a legal agreement between you (either an individual or a single entity) and "THE AUTHOR" for "THE SOFTWARE" identified above, which includes computer software and associated media, and may include printed materials and online or electronic documentation. By installing, copying, or otherwise using "THE SOFTWARE", you agree to be bound by the terms of this license agreement.

If you do not agree to the terms of this license agreement you are not authorized to install or use "THE SOFTWARE".

SOFTWARE LICENSE

"THE SOFTWARE" is protected by copyright laws and international copyright treaties, as well as other intellectual property laws and treaties.

1. GRANT OF LICENSE

This license agreement grants you the following limited, non-exclusive rights:

You may install and use "THE SOFTWARE" for an unlimited time and only for non-commercial use.

2. DESCRIPTION OF OTHER RIGHTS AND LIMITATIONS

LIMITATIONS ON REVERSE ENGENEERING, DECOMPILATION, AND DISASSEMBLY. You may not reverse engineer, decompile, or disassemble "THE SOFTWARE", except and only to the extent that such activity is expressly permitted by applicable law notwithstanding this limitation.

RENTAL. You may not rent or lease "THE SOFTWARE".

TERMINATION. Without prejudice to any other rights, "THE AUTHOR" may terminate this license agreement if you fail to comply with the terms and conditions of this license agreement. In such event, you must destroy all copies of "THE SOFTWARE" and all of its component parts.

DISTRIBUTION OF "THE SOFTWARE" PROHIBITED. You may not, for any purpose, distribute copies of "THE SOFTWARE" to any third-parties.

3. COPYRIGHT

All rights, title, and copyrights in and to "THE SOFTWARE" (including, but not limited to, any images, photographs, animations, video, audio, music, text, and "applets" incorporated into the "SOFTWARE") and any copies of "THE SOFTWARE" are owned by "THE AUTHOR". "THE SOFTWARE" is protected by copyright laws and international treaty provisions.

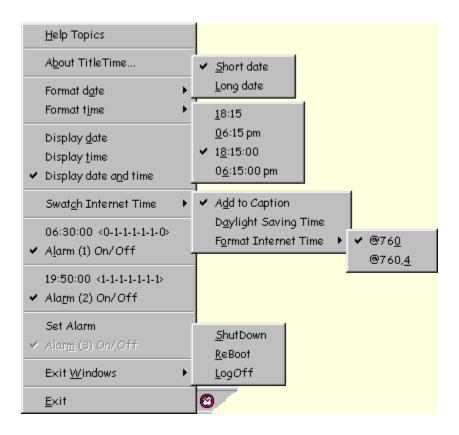
4. DISCLAIMER OF WARRANTY

"THE SOFTWARE" AND ANY RELATED DOCUMENTATION ARE PROVIDED "AS IS" AND WITHOUT WARRANTY OF ANY KIND, EITHER EXPRESS OR IMPLIED, INCLUDING BUT NOT LIMITED TO THE IMPLIED WARRANTIES OF MERCHANTABILITY AND FITNESS FOR A PARTICULAR PURPOSE. THE ENTIRE RISK ARISING OUT OF USE OR PERFORMANCE OF "THE SOFTWARE" REMAINS WITH YOU.

IN NO EVENT SHALL "THE AUTHOR" BE LIABLE FOR ANY DAMAGES WHATSOEVER INCLUDING DIRECT, INDIRECT, INCIDENTAL, CONSEQUENTIAL, LOSS OF BUSINESS PROFITS OR SPECIAL DAMAGES, EVEN IF "THE AUTHOR" OR ANY OTHER PARTY CREDITED WITHIN "THE SOFTWARE" HAVE BEEN ADVISED OF THE POSSIBILITY OF SUCH DAMAGES.

5. PARTIAL VALIDITY
If any of the above paragraphs is or becomes invalid, this shall not affect the validity of the rest of this license agreement.

The Tray Menu



Click into the picture (the mouse cursor will change) to get more information.

Format date

Choose how you want to display the date (short or long). The format depends on your settings in Control Panel \prime Regional Settings.

Format time

Choose how you want to diplay the time. The separator for hours, minutes and seconds and the designation for morning and afternoon times depends on your settings in Control Panel / Regional Settings.

Swatch Internet Time

For information about the "Swatch Internet Time" visit: http://www.swatch.com/internettime/internettime.php3

Add to Caption

Check this option to add the "Swatch Internet Time" to all Captions.

Daylight Saving Time

If '	your country	v uses	the Day	diaht Sa	avina i	Time in	summer.	vou	have to	check	this	option	durina	this t	time	period.
	,	,	,				,	<i>j</i>								

Format Internet Time

С	hoose how	you want to	display the	: "Swatch	Internet Time'	' (with	or without	"Centibeats").
---	-----------	-------------	-------------	-----------	----------------	---------	------------	--------------	----

Alarm (n) On/Off (n = 1-3)

Enables resp. disables the alarm. (Disabled when the alarm has not been set.)

Set Alarm

Choosing this Menu item opens the "Alarmsettings Window" to set the alarm.

Menu item title when the alarm is not set: "Set Alarm"

Menu item title when the alarm is set: "Set Alarm"

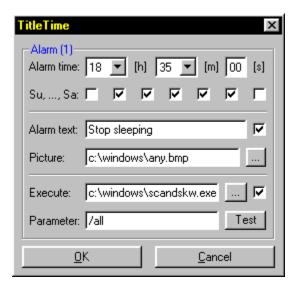
The alarm time and the days at which the alarm has to occur. (0 = day unchecked; 1 = day checked)

Tray Icon

Left-Click: Enables resp. disables the date and/or time display in all Captions. Alarms will still work.

Opens the Tray Menu
Executes NewFolder32 (if installed)

The Alarmsettings Window



Click into the picture (the mouse cursor will change) to get more information.

Alarm time

Choose the time (hour and minute) on which the alarm has to occur.

Alarm days

Choose the days at which the alarm has to occur.

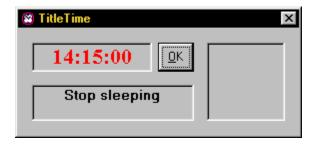
Alarm text / Picture

The text and picture you enter resp. choose here will be displayed in the "Alarm Window" when the alarm occur. The corresponding CheckBox enables resp. disables this option. (The CheckBox must be checked to enter text or choose a picture.)

Execute / Parameter

The program (with the defined parameter(s)), wave-file or document you choose here will be executed resp. opened when the alarm occur. The corresponding CheckBox enables resp. disables this option. (The CheckBox must be checked to choose a file or enter a parameter.)

The Alarm Window



Click into the picture (the mouse cursor will change) to get more information.

Alarm time

The time as chosen in the "Alarmsettings Window".

Alarm text

The text as entered in the "Alarmsettings Window".

Alarm picture

The picture as chosen in the "Alarmsettings Window".